

**Open Access** 

# Simultaneous removal of Pb(II), Cd(II) and Cu(II) from aqueous solutions by adsorption on *Triticum aestivum* - a green approach

Sana Zulfiqar Ali, Makshoof Athar, Muhammad Salman\* and Muhammad Imran Din

Institute of Chemistry, University of the Punjab, Lahore-54590, India

# Abstract

The presence of heavy metals in industrial effluents as a single component is generally very rare. The present study provides information about adsorption behaviour of lead, cadmium and copper in single and multi-component system using *triticum aestivum* (wheat straw) as adsorbent. It has been shown that adsorption of a certain metal ion is greatly affected by the presence of other metal ions. Effects of process parameters (adsorbent dose, contact time, pH, agitation speed etc.) have been studied. pH 4-6 have been found suitable for metal removal. Adsorption mechanism has been evaluated using five adsorption isotherm models (Langmuir, Freundlich, Temkin, Harkin-Jura and Halsey Isotherms). Removal of cadmium in multi-component system is greater as compared in single component system indicating the metal competition for adsorption sites. Kinetic and thermodynamic parameters have also been calculated and obtained results were found closely related to the reported literature. Positive values of  $\Delta$ H° for lead, cadmium and copper shows feasibility of the process and the spontaneous nature of adsorption.

**Keywords:** Triticum aestivum; Multi-component adsorption; Adsorption isotherms; Second-order kinetics; Thermodynamics; Activation energy

# Introduction

Heavy metals are considered to be major source causing both water and soil pollution and their levels are increasing day by day [1]. Industrial activities continuously release heavy metals to the aquatic environment which are considered to be highly toxic and may seriously damage natural aqueous environment [2,3].

Among the heavy metals, cadmium is considered to be one of the most toxic. Cadmium pollution in environment is due to various industrial sources such as electroplating, smelting, pigments, plastics, battery, mining and refining processes [4,5]. Due to its bioaccumulation property, cadmium is recognized as a human carcinogen [6]. Intake in very small amounts can also cause health problems such as hypertension. The permissible USEPA limit of divalent cadmium ions in water is 5ppb [7].

Lead, another heavy metal, has been regarded as a persistent environmental pollutant [8]. Inorganic lead arising from a number of industrial and mining sources occur in water in the divalent state [9]. Almost all of its compounds are considered to be toxic which usually affects the gastrointestinal tract and nervous system [10]. The Permissible limit setted by USEPA is 5ppb.

Copper is one of the most widely used metals and is reported to be present in metal bearing industrial effluents [11]. The suggested USEPA limit of cupric ions in industrial effluents is 1.3ppm [12]. Long term exposure causes irritation of nose, mouth and eyes, stomachache, neurotoxicity and lung cancer [13].

Various conventional methods widely utilized for the removal of these heavy metals from waste water includes reduction, precipitation, ion-exchange, filtration, electrochemical treatment etc. [14-17]. Most of these methods are either costly or ineffective for metals removal especially when metals are present in large volumes of water at relatively low concentration [18].

The search for cost-effective technologies involving the removal of toxic metals from water has attracted attention to adsorption [19,20].

The noticeable advantages of this method are high metal removal efficiency, low investment and operational cost, minimization of chemical sludge and regeneration of the adsorbent. Mechanism of adsorption involves ion exchange, chelation and surface binding by physical and chemical linkages. Agricultural wastes have proved to be very useful and low cost adsorbents for the removal of metals [21]. The interaction between adsorbent and metal occurs due to the presence of polymeric groups like cellulose, pectin, proteins etc.[22].

Wheat straw (*Triticum aestivum*) is one of the low cost adsorbent chiefly available in Pakistan. Its cellulosic structure makes it a natural biopolymer with ion exchange property, hence makes it good adsorbent for metal ions. Some varieties of it have already been used for metal adsorption [23,24].

In the present study, an effort had been made to remove lead, cadmium and copper from industrial waste water using wheat straw as adsorbent. The preliminary study included the condition optimization (contact time, adsorbent dose, pH, agitation speed and temperature) for these metals individually as well as when simultaneously present in synthetic samples as the presence of only one metal ion in natural waters is very rare. Multi-component solutions are also mostly encountered in industrial operation mode systems releasing a mixture of heavy metals in industrial wastewater. Thus need arises to investigate the adsorption behavior of heavy metals from multi-component solutions in order to pursuit the industrial wastewater treatment problems. The difference in single component and multi-component adsorption was taken into account in this study. The obtained equilibrium data was evaluated

\*Corresponding author: Muhammad Salman, Institute of Chemistry, University of the Punjab, Lahore-54590, Tel: +92-3334508912, E-mail: salmans\_rajpoot@yahoo.com

Received July 04, 2011; Accepted August 09, 2011; Published August 31, 2011

Citation: Ali SZ, Athar M, Salman M, Din MI (2011) Simultaneous removal of Pb(II), Cd(II) and Cu(II) from aqueous solutions by adsorption on *Triticum aestivum* – a green approach. Hydrol Current Res 2:118. doi:10.4172/2157-7587.1000118

**Copyright:** © 2011 Ali SZ, et al. This is an open-access article distributed under the terms of the Creative Commons Attribution License, which permits unrestricted use, distribution, and reproduction in any medium, provided the original author and source are credited.

Page 2 of 8

using various adsorption isotherms models i.e. Langmuir, Freundlich, Harkin-Jura, Temkin and Halsey. Kinetic and thermodynamic studies were also used to evaluate adsorption mechanism.

## Material and Methods

# Preparation of adsorbent

Wheat straw was collected from local markets of Lahore, Pakistan. It was then washed to remove dust and particles other than wheat straw and then air dried. Dried wheat straw was then ground to mesh range 40-60 (ASTM). It was then washed with distilled water for further purification from any foreign material and then oven dried at 105-110°C.

### Stock solution and standards

Stock solutions (1000mg/L) of Pb(II), Cd(II) and Cu(II) were prepared by using appropriate quantities of lead nitrate (Merck), cadmium nitrate (Merck) and copper nitrate (Sigma-Aldrich). Standard solutions Pb(II), Cd(II) and Cu(II) of desired concentrations (5-50mg/L) were prepared by successive dilutions of their respective stock solutions.

# Equipment and apparatus

Digital pH-meter (HANNA, Model-8417) was used for pH adjustments. HCl (0.1M), NaOH (0.1M) along with standard buffers were used to maintain the desired pH. Perkin Elmer atomic absorption spectrometer (Model-AAnalyst 100) was used to determine the concentrations of Pb, Cd and Cu at 283.3nm, 228.8nm and 324.8nm. FTIR (Perkin Elmer Spectrum-RX1) was used to characterize the adsorbent. Orbital shaker with time control (VORTEX Model-OSM-747) was used for homogenization of reaction mixture.

### Study of process parameters

Using the initial concentration of 50mg/L for all three analytes; (Pb(II), Cd(II) and Cu(II)); a series of experiments were performed to check the effects of various process parameters (adsorbent dose, contact time, pH, and agitation speed) on metal adsorption. The effect of a certain parameter was studied by varying it gradually keeping all other parameters constant. The glass ware used in the study was successively washed with acid and distilled water and then oven dried at 105°C for 1h. After adsorption under certain conditions, the contents under observation were filtered and the filtrates were subjected to atomic a adsorption spectrometer for the analysis of metal ion concentration.

The effect of adsorbent dose was studied by varying the adsorbent amount from 0.2g/50mL to 1.8g/50mL. Variation of pH was made from 1-9 to investigate the optimum pH for metal adsorption. The effect of contact time and agitation speed on metal adsorption was studied under gradually varied conditions of 1-45min and 50-250rpm for contact time and agitation speed respectively. Effect of temperature was also studied for the temperature range 293-353 K.

### Study of adsorption isotherms

Solutions of varying concentration (20, 30, 40, 50, 60, 70, 80, and 90mg/L) of all three analytes were prepared by successively diluting their respective stock solutions. Adsorption of metal ions from all these solution was carried out under the optimum conditions obtained from the study of process parameters. Langmuir (Equation 1), Freundlich (Equation 2), Temkin (Equation 3), Harkin-Jura (Equation 4) and Halsey (Equation 5) isotherms were plotted and their corresponding parameters were calculated from their respective plots.

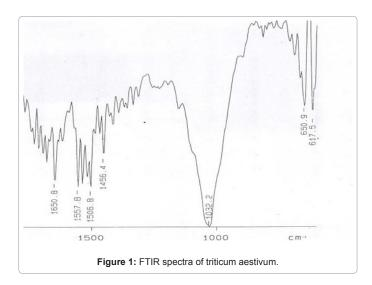
# **Results and Discussion**

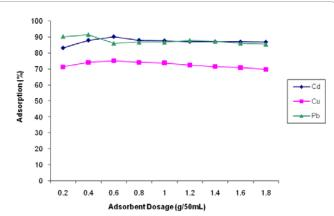
### Characterization of adsorbent

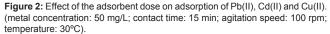
Ground, dried wheat straw (*Triticum aestivum*) was subjected to FTIR analysis for its characterization in terms of functional groups (adsorption sites). The characteristic functional group present in wheat straw was C=O (1650.8 cm<sup>-1</sup>) as investigated from the data illustrated in Figure 1 [25].

### Effect of adsorbent dose

The effect of adsorbent dose on Pb(II), Cd(II) and Cu(II) was studied by varying the adsorbent amount from 0.2 to 1.8g/50mL of all analytes individually at neutral pH for time interval of 15min. Observed trend due to variation in adsorbent dose is illustrated in Figure 2. Maximum adsorption of Pb(II), Cd(II) and Cu(II) were 91.5%, 90.18% and 75.08% for the dose of 0.4g/50mL for lead and 0.6g/50mL for cadmium and copper. The increase in adsorption with the increase in adsorbent dose is due to the fact that more active sites are available for metal adsorption. It was also observed that after certain addition of dose the adsorption of metals decreases or remains constant with further increase in adsorbent dose, which indicated the adsorption mechanism to be reversible and that there exist chemical equilibrium between adsorbent and sorbate.







The study also includes the adsorbent dose factor for multicomponent system containing all three analytes in same solution in same ratio i.e. 1:1:1. The percentage removal for Pb(II), Cd(II) and Cu(II) (90.30%, 74.72%, 69.46% respectively) showed difference when compared with single component system, which indicated the competition of metal ions for adsorption sites.

Effect of pH and agitation speed: pH is considered as an important parameter in the adsorption studies of metals as it controls the adsorption at the adsorbent-solution interface. It affects both the biomass and the metal ions present in the solution. Experiments were conducted varying the solution pH from 1-9 while rest of the factors were kept constant. The maximum removal of all analytes was observed at pH range 4-6 as illustrated in Figure 3. At basic pH (>7) analytes precipitated out as the respective hydroxides which makes adsorption of these analytes with biomass difficult. Minimum adsorption of analytes was also observed at truly acidic pH range (<3) due to the repulsion of cations with highly protonated adsorbent. The maximum removal efficiency 93.92%, 97.36% and 75% was obtained for Pb(II), Cd(II) and Cu(II), respectively, at pH range 4-6. So conclusion can be made that optimum pH range for the removal of Pb(II), Cd(II) and Cu(II) from a multi-component sample should be 4-6. Almost similar results of optimum pH for Pb(II), Cd(II) and Cu(II) binding for various adsorbents have been reported [24,26,27].

Experiments were also conducted to check the effect of agitation speed on adsorption of metal ion and shown in Figure 4. Optimum agitation speed for Pb(II) and Cd(II) was found to be 100 rpm, and for Cu(II) 75 rpm with percentage adsorption as 91.5%, 88.76% and 79.6%, respectively. It is because at very slow agitation speed the adsorbent accumulates at the bottom reducing the contact surface area of the adsorbent with sorbate. Also at very high speed, centrifugal forces operate resulting in deadsorption of the adsorbate.

Adsorption isotherms: Adsorption mechanism and relationship between the concentration of the sorbed ions and adsorption capacity of adsorbent were investigated using various adsorption isotherm models.

Langmuir (Equation 1), Freundlich (Equation 2), Temkin (Equation 3), Harkin-Jura (Equation 4) and Halsey (Equation 5)

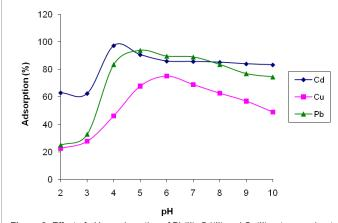
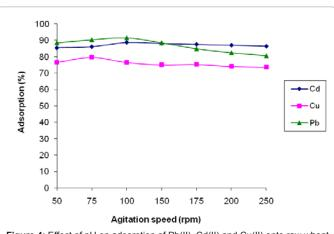
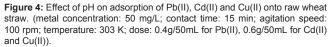


Figure 3: Effect of pH on adsorption of Pb(II), Cd(II) and Cu(II) onto raw wheat straw. (metal concentration: 50 mg/L; contact time: 15 min; agitation speed: 100 rpm; temperature: 303 K; dose: 0.4g/50mL for Pb(II), 0.6g/50mL for Cd(II) and Cu(II)).





isotherms were used for the said purpose and their respective linear forms are as under:

$$C_{e}/q_{e} = C_{e}/q_{max} + 1/b q_{max}$$
(1)

$$\log q_{e} = \log K_{f} + 1/n \log C_{e}$$
<sup>(2)</sup>

$$\mathbf{q}_{e} = \mathbf{K}_{\mathrm{T}} \ln \mathbf{C}_{e} + \mathbf{B}_{\mathrm{T}} \tag{3}$$

$$1/q_e^2 = B/A - 1/A \log C_e$$
 (4)

$$\ln q_e = 1/n \ln K - 1/n \ln C_e$$
(5)

where  $q_e$  and  $q_{max}$  are the equilibrium and maximum uptake capacities (mg/g), respectively. b is related to free energy of adsorption and represents the Langmuir adsorption constant.  $C_e$  is the equilibrium metal ion concentration in solution (mg/L).  $K_f$  is the Freundlich constant related to adsorption capacity (mg/g) while 1/n represents the adsorption intensity.  $B_T$  and  $K_T$  are Temkin isotherm parameters;  $B_T$  (kJ/mol) gives the idea of heat of adsorption.

Adsorption isotherm studies for Pb(II), Cd(II) and Cu(II) were carried using multi-component system containing these ions in the ratio 1:1:1. The equilibrium data was analyzed by regression analysis to evaluate the goodness of fit for Langmuir, Freundlich, Temkin, Harkin-Jura and Halsey isotherm models. Adsorption isotherm parameters are illustrated in Table 1 for all the isotherm models calculated from the respective plot along with their correlation coefficients.

Monolayer coverage of adsorbate on the outer surface of the adsorbent is predicted by the Langmuir isotherm model [28]. Correlation coefficients, 0.96, 0.86 and 0.89, for all the analytes; Pb(II), Cd(II) and Cu(II), respectively shows the goodness of fit for the Langmuir model. Maximum uptake capacities for Pb(II), Cd(II) and Cu(II) were 3.865 mg/g, 4.746 mg/g and 4.585 mg/g which indicate that in multi-component system cadmium uptake is greater as compared to copper and lead.

Freundlich model was investigated for adsorption capacity ( $K_r$ ) and adsorption intensity (n).  $K_r$  values as calculated from the intercept were 1.8 x 10<sup>-3</sup>mg/g, 1.07 mg/g and 1.66 mg/g for Pb(II), Cd(II) and Cu(II) respectively, showing appreciable affinity of raw wheat straw for cadmium and copper as compared to lead. The value of n ranging from 1-10 shows favorable adsorption [29]. 'n' value for Pb(II), Cd(II) and

	Single Co	mponent System		Multi-component system		
Metal	R <sup>2</sup>	q <sub>max</sub> (mg/g)	b	R <sup>2</sup>	q <sub>max</sub> (mg/g)	b
Langmiur Isothern	n Parameters			·		
Lead	0.98	90.09	0.0089	0.96	3.86	0.079
Cadmium	0.99	23.20	0.0165	0.86	4.75	0.271
Copper	0.98	21.01	0.0156	0.89	4.58	1.600
Metal	R <sup>2</sup>	K <sub>f</sub> (mg/g)	1/n	R <sup>2</sup>	K <sub>f</sub> (mg/g)	1/n
Freundlich Isother	m Parameters					
Lead	0.98	0.82	0.98	0.99	1.8e <sup>-3</sup>	2.07
Cadmium	0.99	0.90	0.38	0.89	1.09	2.04
Copper	0.97	0.39	1.16	0.99	1.66	2.63
Metal	R <sup>2</sup>	K <sub>T</sub>	B <sub>T</sub> (kJ/mol)	R <sup>2</sup>	Κ <sub>τ</sub>	B <sub>⊤</sub> (kJ/mol)
Temkin Isotherm I	Parameters					
Lead	0.93	5.19	3.55	0.97	0.94	0.77
Cadmium	0.95	3.77	3.31	0.75	0.51	0.43
Copper	0.96	2.56	2.77	0.93	0.78	0.98
Metal	R <sup>2</sup>	A	В	R <sup>2</sup>	A	В
Harkin-Jura Isothe	erms					
Lead	0.80	3.51	1.00	0.92	0.65	1.09
Cadmium	0.85	1.35	1.02	0.98	0.35	0.48
Copper	0.83	3.51	1.29	0.93	0.26	0.34
Metal	R <sup>2</sup>	К	n	R <sup>2</sup>	К	n
Halsey Isotherms		·		·		
_ead	0.98	1.21	0.98	0.99	1.89	0.48
Cadmium	0.99	2.24	0.88	0.89	1.04	0.54
Copper	0.97	3.02	1.16	0.99	145.9	3.83

Table 1: Comparison of Langmuir, Freundlich, Temkin, Harkin's-Jura and Halsey isotherm constants for single and multi-component adsorption of Pb (II), Cd (II) and Cu (II) on raw wheat straw at room temperature (30°C).

1

Cu(II) was found to be 2.07, 2.04 and 2.63, respectively. R<sup>2</sup> values, 0.99, 0.89 and 0.99 for Pb(II), Cd(II) and Cu(II), showed the better fitness of Freundlich model as compared to the Langmuir model indicating the multilayer formation on heterogeneous surface of the adsorbent.

Temkin parameters  $K_T$  and  $B_T$  were obtained to study the adsorption potential and heat of adsorption.  $K_T$  values obtained from Temkin isotherm model; 0.93, 0.51 and 0.78; depicted satisfactory adsorption potential for Pb, Cd and Cu. Also the  $B_T$  values for Pb(II), Cd(II) and Cu(II), 0.77 kJ/mol, 0.43 kJ/mol and 0.97 kJ/mol (less than 8) suggests weak interaction between metal ions and raw wheat straw indicating that process would be physiosorption [28].

Harkin's-Jura isotherm is based upon the assumption of presence of multilayer adsorption with the existence of heterogeneous pore distribution. Correlation factor close to 1 i.e., 0.92, 0.98 and 0.93 for Pb(II), Cd(II) and Cu(II) supported multilayer adsorption.

Halsey adsorption isotherm agrees with the multilayer adsorption and the best fitting of experimental data, R<sup>2</sup> values 0.99, 0.89 and 0.99 for Pb(II), Cd(II) and Cu(II), affirmed the heteroporous nature of the raw wheat straw.

Formerly discussed adsorption isotherms were also investigated for all the analytes (Pb(II), Cd(II) and Cu(II)) when they were present as single component i.e., in the absence of other metal ions and calculated isotherm parameters are presented in Table 1.

Adsorption capacity represented by Freundlich and Langmuir constants;  $K_f$  and  $q_{max}$ , for the single components have higher values than in multi-component system. Adsorption potential obtained from Temkin isotherm model also showed higher value for the single

component system whereas  $B_T$  values indicated somewhat stronger forces between adsorbent and adsorbate species in single component as compared to multi-component system. Harkin's-Jura and Halsey models supported multilayer adsorption in both cases.

**R-L factor:** Favorability of adsorption process is predicted by a dimensionless parameter known as separation factor or equilibrium parameter ( $R_L$ ), obtained from Langmuir adsorption isotherm model.  $R_r$  factor is determined using equation: [11]

$$RL = 1/1 + bC_{o}$$
 (6)

where b is the Langmuir constant and C<sub>o</sub> is the initial liquid phase concentration of analytes (Pb, Cd and Cu). Adsorption process is explained by  $R_L$  values as  $R_L>1$  shows unfavorable,  $R_L=1$  gives linear,  $0<R_L<1$  signifies favorable and  $R_L=0$  depicts unfavorable adsorption [11].

 $\rm R_L$  values for single component; 0.69, 0.55, and 0.56; and multi-component system; 0.20, 0.07, and 0.01; for Pb(II), Cd(II) and Cu(II), respectively, were found to be greater than zero and less than 1 describing adsorption process as favorable. However, the decrease in  $\rm R_L$  value was observed in multi-component system.

**D-K-R model:** Characteristics of adsorption can also be studied by applying the Dubinin-Kaganer-Radushkevich (D-K-R) model whose linear form is as under:

$$nq_e = lnq_m - \beta \epsilon^2 \tag{7}$$

where  $q_m$  is the theoretical saturation capacity (mg/g),  $\beta$  is the constant related to mean free adsorption energy (mol²/J²), and  $\epsilon$  is the polyani potential, calculated as:

Page 4 of 8

$$\varepsilon = \operatorname{RT} \ln(1 + 1/C_{e}) \tag{8}$$

 $\beta$  was further used to calculate the mean free adsorption energy using the following equation:

$$\mathbf{E} = 1/\sqrt{2\beta} \tag{9}$$

The values of  $q_m$ ,  $\beta$ , E and R<sup>2</sup> for Pb(II), Cd(II) and Cu(II) obtained from the linear plot of Equation 7. are computed in the Table 2. E values (kJ/mol) less than 8 imply the presence of physical and Vander waal's forces indicating physiosorption. Values in between 8-16 indicate ion exchange mechanism whereas E>16 depicts particle diffusion [30]. The E values for Pb(II), Cd(II) and Cu(II) under study described physiosorption as the operating phenomenon. These results were in good agreement with those of Temkin isotherm model.

Effect of contact time – kinetic studies: Contact time shows a marked influence on the adsorption efficiency and is used to elucidate the kinetics of the adsorption process. The effect of contact time on the percentage adsorption of analytes (Pb(II), Cd(II) and Cu(II)) indicated sharp increase in adsorption within first 25 min for all the analytes. Rapid increase in adsorption in lesser time revealed physical nature of binding. No or small increase in adsorption was observed after equilibrium was established.

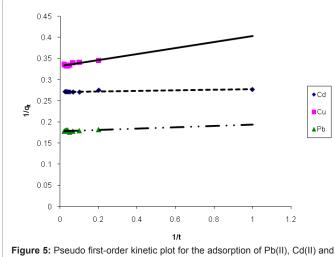
Reaction kinetics was investigated to describe the rate of adsorption and kinetic models were used for the optimization of effluent treatment models. The mechanism of Pb(II), Cd(II) and Cu(II) adsorption by raw wheat straw was analyzed by pseudo-first order, pseudo-second order and intra-particle diffusion kinetic model.

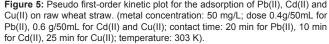
The linear equation of the pseudo-first order model is given as:

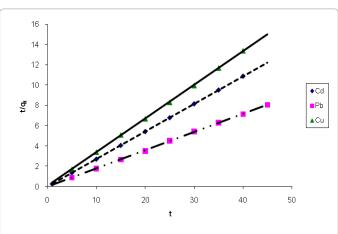
$$1/q_{t} = 1/q_{a} + k_{t}/q_{a}t$$
(10)

	D-K-R Equation Parameters					Energy of Activation		
Metal	R <sup>2</sup>	q <sub>m</sub> (mg/g)	β(mol <sup>2</sup> /J <sup>2</sup> )	E (kJ/mol)	R <sup>2</sup>	Ea(kJ/mol)	A	
Lead	0.92	8.88	3e-06	0.41	0.99	4.89	9.88	
Cadmium	0.88	5.84	3e-06	0.41	0.95	3.49	179.9	
Copper	0.81	4.53	5e <sup>-06</sup>	0.32	0.95	3.39	16.45	

Table 2: D-K-R and Arrhenius parameters for the adsorption of Pb (II), Cd (II) and Cu (II) onto raw wheat straw.







**Figure 6:** Pseudo second-order kinetic plot for the adsorption of Pb(II), Cd(II) and Cu(II) on raw wheat straw. (metal concentration: 50 mg/L; dose 0.4g/50mL for Pb(II), 0.6 g/50mL for Cd(II) and Cu(II); contact time: 20 min for Pb(II), 10 min for Cd(II), 25 min for Cu(II); temperature: 303 K).

Metals	Pseudo First-Order			Experimental	Pseudo Second-Order		
	q <sub>e</sub> (mg/g)	k <sub>1</sub> (min <sup>-1</sup> )	R <sup>2</sup>	q <sub>e</sub> (mg/g)	q <sub>e</sub> (mg/g)	k <sub>2</sub> (min <sup>-1</sup> )	R <sup>2</sup>
Lead	5.60	0.086	0.24	5.68	5.59	4.20	0.99
Cadmium	3.68	0.022	0.73	3.69	3.68	45.45	0.99
Copper	3.01	0.212	0.78	3.01	3.02	1.41	0.99

Table 3: Comparison of rate constants,  ${\bf q}_{\rm e}$  and correlation coefficients of pseudo first-order and pseudo second-order kinetic models.

where  $q_e$  qnd  $q_t$  (mg/g) refer to the amount of metals sorbed on raw wheat straw at equilibrium and t (min), respectively;  $k_1$  being the first order rate constant (min<sup>-1</sup>) calculated from the slope of the linear curve plotted between 1/q, and 1/t (Figure 5).

Equation describing the pseudo-second order model can be written as follows in linear form:

$$t/q_{t} = 1/k_{2}(q_{e}^{2}) + t/q_{e}$$
(11)

where  $k_2$  is the second order rate constant. The  $k_2$  and  $q_e$  values were determined from the intercept and slope of t/  $q_t$  versus t linear plot shown in Figure 6.

Kinetic data is given in Table 3. R<sup>2</sup> values determined for the pseudofirst order (R<sup>2</sup><0.97) and pseudo-second order (R<sup>2</sup>>0.98) clearly showed a perfect fit for pseudo-second order model as compared to pseudofirst order model whereas  $q_e$  values calculated from both models were very close to the experimental values for the three analytes, Pb(II), Cd(II) and Cu(II). Thus adsorption of these metal ions was governed by the pseudo-second order kinetics.

Another kinetic model was suggested by Weber and Morris to identify the diffusion mechanisms and rate controlling steps affecting the adsorption process, known as intra-particle diffusion model [31]. Rate constant for Pb(II), Cd(II) and Cu(II) in single as well as in multi-component system was determined using the following linearized equation:

$$LogR = logk_{id} + a logt$$
 (12)

where R is the percent of sorbate sorbed, t is the contact time (min), a is the gradient of linear plot which depicts the adsorption mechanism and  $k_{id}$  is the intra-particle diffusion rate constant. It is taken as rate factor i.e., percent of sorbate sorbed per unit time (mgg<sup>-1</sup> min<sup>-1(1/2)</sup>).

Linear curve of logR versus logt, Figure 7, gave the intra-particle diffusion model parameters, represented in Table 4 for single as well as multi-component system. Larger  $k_{id}$  values illustrate better adsorption related to improve bonding between sorbate and adsorbent particles [32]. The k<sub>id</sub> values were reduced to some extent in the multi-component system as compared to single component system. Smaller R<sup>2</sup> values (R<sup>2</sup><0.97) evinced experimental data don't fit the model very well. Boundary layer diffusion and intra-particle diffusion is distinguished by the linearity of the plot. Particle diffusion is indicated by a straight line passing through the origin, whereas boundary layer diffusion is obvious in other conditions [24]. The plots for all analytes (Pb(II), Cd(II) and Cu(II)) in single as well as in multi-component system were neither linear nor passing through the origin indicating that boundary layer diffusion was the rate limiting bioadsorption process. The values of Pb, Cd and Cu in both systems were found to be less than unity presented in Table 4.

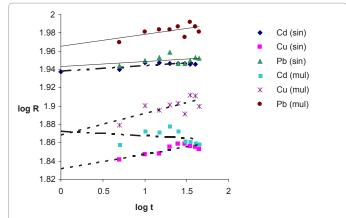
Activation energy: Activation energy is regarded as an important parameter as it depicts the strength and nature of forces present between sorbate and adsorbent. The activation energy Ea was calculated by the linearized Arrhenius equation given as:

$$\ln k = \ln A - Ea/RT$$
(13)

where Ea is the activation energy of adsorption (kJ/mol), k is the rate constant, A is the Arrhenius constant, R is the ideal gas constant (8.3134 J mol<sup>-1</sup> K<sup>-1</sup>), and T is the temperature of the medium (K).

 $\rm k_2$ , the rate constant which controls the process, obtained from the pseudo-second order kinetic studies was used as k in this study and activation energy values for Pb(II), Cd(II) and Cu(II) were obtained by plotting ln k, verus 1/T.

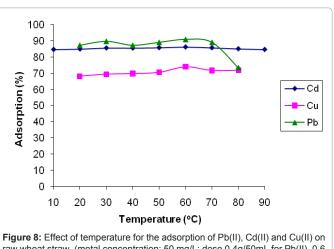
Table 2 presents Arrhenius parameters, Ea values and R<sup>2</sup> values for the analytes. Small values of Ea (not more than 4.2 kJ/mol) are obtained



**Figure 7:** Intra-particle diffusion model for the adsorption of Pb(II), Cd(II) and Cu(II) on raw wheat straw in single and multi-component system. (metal concentration: 50 mg/L; dose 0.4g/50mL for Pb(II), 0.6 g/50mL for Cd(II) and Cu(II); contact time: 20 min for Pb(II), 10 min for Cd(II), 25 min for Cu(II); temperature: 303 K).

	Single component system			Multi-component system		
Metal	R <sup>2</sup>	A	k <sub>id</sub> (mgg <sup>-1</sup> min <sup>-1(1/2)</sup> )	R <sup>2</sup>	а	k <sub>id</sub> (mgg <sup>-1</sup> min <sup>-1(1/2)</sup> )
Lead	0.14	0.0052	87.82	0.38	0.0128	92.34
Cadmium	0.72	0.0057	86.80	0.04	0.0050	74.56
Copper	0.72	0.0159	67.87	0.51	0.0232	73.90

Table 4: Intra-particle diffusion model parameters for the adsorption of Pb (II), Cd (II) and Cu (II) on raw wheat straw in single and multi-component system.



Page 6 of 8

Figure 8: Effect of temperature for the adsorption of Pb(II), Cd(II) and Cu(II) on raw wheat straw. (metal concentration: 50 mg/L; dose 0.4g/50mL for Pb(II), 0.6 g/50mL for Cd(II) and Cu(II); contact time: 20 min for Pb(II), 10 min for Cd(II), 25 min for Cu(II)).

when the forces involved in physical adsorption are weak. The Ea values lies between 8.4 and 83.7 kJ/mol when strong forces results in chemical adsorption [33]. Values of Ea for Pb(II), Cd(II) and Cu(II) indicated physical adsorption and the positive value of the activation energy suggested that the rise in solution temperature favors the adsorption of Pb(II), Cd(II) and Cu(II) onto raw wheat straw.

Effect of temperature – thermodynamic parameters: Determination of thermodynamic parameters was carried out by studying the effect of change in temperature on the adsorption of Pb(II), Cd(II) and Cu(II) by the raw wheat straw. Figure 8 depicts the influence of temperature on the adsorption, showing increased adsorption capacity with temperature. Increased adsorption capacity at high temperature indicated the adsorption process to be endothermic in nature for all the metals and suggested that raw wheat straw can effectively be used for their adsorption or removal from aqueous solution at high temperatures. 90.9%, 86.2% and 73.9% adsorption of Pb(II), Cd(II) and Cu(II) was observed at 333K (60°C), respectively.

Thermodynamic parameters like changes in free energy ( $\Delta G^{\circ}$ ), enthalpy ( $\Delta H^{\circ}$ ) and entropy ( $\Delta S^{\circ}$ ) were studied to investigate the nature of the process and these parameters were evaluated using the equations:

$$\Delta G^{o} = -RT \ln K_{D} \tag{14}$$

$$\ln K_{\rm p} = \Delta S^{\rm o} / R - \Delta H^{\rm o} / RT \tag{15}$$

where R is the universal gas constant (8.3134 J mol<sup>-1</sup> K<sup>-1</sup>), T is the temperature of the medium (K), and  $K_D$  is the distribution coefficient, obtained from equation:

$$K_{\rm p} = q_{\rm e}^{\prime} / C_{\rm e} \tag{16}$$

where  $q_e$  is the equilibrium amount of metal sorbed (mg/g) and  $C_e$  is the concentration of metal in solution at equilibrium (mg/ L) [34,35].

Thermodynamic parameters obtained from equation 15 are given in Table 5. The negative values of  $\Delta G^{\circ}$  for the adsorption of Pb(II), Cd(II) and Cu(II) by raw wheat straw at the studied temperature range confirmed the feasibility of the process and the spontaneous nature of adsorption. Increase in feasibility of adsorption at elevated temperatures was shown by the increase in the value of  $\Delta G^{\circ}$  with temperature, thus affirming the endothermic nature of adsorption. The positive values

Page 7 of 8

Metals	Temp. (K)	$K_{D}(L/g)$	ΔG°(kJ/mol)	ΔH°(kJ/mol)	ΔS°(J/mol)	
Lead	293	1.857704	-1.51		17.01	
	303	1.906353	-1.62			
	313	1.960069	-1.75	3.52		
	323	2.019689	-1.89			
	333	2.248626	-2.24			
	293	1.468543	-0.94		5.33	
	303	1.494568	-1.01	0.62		
Cadmium	313	1.492969	-1.04			
	323	1.502696	-1.09			
	333	1.520531	-1.16			
Copper	293	1.178228	-0.39		4.19	
	303	1.188998	-0.44			
	313	1.192058	-0.46	0.84		
	323	1.199153	-0.49			
	333	1.236442	-0.59			

Table 5: Thermodynamic parameters for the adsorption of Pb (II), Cd (II) and Cu (II) onto raw wheat straw (C<sub>n</sub>=50mg/L).

of  $\Delta$ H° also corroborated this statement. Increased randomness at the solid-solution interface during the adsorption of metal ions was shown by the positive values of  $\Delta$ S° which reflected the affinity of raw wheat straw for Pb(II), Cd(II) and Cu(II) ions.

Effect of ionic interaction: Multi-component systems (containing more than one metal) are found to be much complicated when dealing with adsorption because of the solute-surface interactions and competition of metal ions with each other. Decrease in  $K_f$  and  $q_{max}$  values in the multi-component system corroborated this observation. The effect of ionic interaction on the adsorption process may be represented by the ratio of the adsorption capacity (obtained from Langmuir isotherm) of one metal ion in the presence of the other metal ions,  $Q^{mix}$ , to the adsorption capacity (obtained from Langmuir isotherm) of same metal ion when it is present alone in the solution,  $Q^{\circ}$ , such that for:

 $Q^{\rm mix}/$  Q° > 1; adsorption is promoted by the presence of other metal ions,

 $Q^{mix}/Q^{o} = 1$ ; no observable net interaction,

 $Q^{\text{mix}}\!/$   $Q^o$  < 1; adsorption is suppressed by the presence of other metal ions [36].

The Q<sup>mix</sup>/ Q° values; 0.043 for Pb(II), 0.205 for Cd(II), and 0.210 for Cu(II); were found to be <1 showing ionic interactions and were agreeable with those obtained from adsorption isotherms in the presence and absence of various metal ions. Values increased in the order Cd<Cu<Pb for the adsorption of Pb(II), Cd(II) and Cu(II) in multi-component system.

### Conclusion

The aim of the study was to evaluate the application of a cost-effective adsorbent towards water pollution remediation, which is frequently available in Pakistan and most of the other countries. The results of this study indicated that *Triticum aestivum* (wheat straw) proved to be an effective adsorbent for the uptake of toxic metals, lead, cadmium and copper from aqueous solutions in single as well as in multicomponent systems. The optimum parameters for equilibrium study were calculated, which indicated that optimum adsorption occurred at slightly acidic condition i.e. pH 4-6. Maximum uptake capacities for Pb(II), Cd(II) and Cu(II) were 3.865 mg/g, 4.746 mg/g and 4.585 mg/g which indicate that in multi-component system cadmium uptake is

greater as compared to copper and lead showing its competition for adsorption sites as compared to other metal ion (Pb(II) and Cu(II)). The kinetic study showed that adsorption mechanism was obeyed a pseudo second-order kinetic model. Thermodynamic parameters like  $\Delta G^{\circ}$ ,  $\Delta S^{\circ}$  and  $\Delta H^{\circ}$  were also determined. The values indicated that adsorption mechanism was spontaneous and energetically feasible. Enthalpy values also showed that the adsorption process was an endothermic process.

#### References

- Ledin M (2000) Accumulation of metals by microorganisms—processes and importance for soil systems. Earth Sci Rev 51: 1–31.
- Feng N, Guo X, Liang S (2009) Adsorption study of copper (II) by chemically modified orange peel. J Hazard Mater 164: 1286-1292.
- O'Connell DW, Birkinshaw C, O'Dwyer TF (2008) Heavy metal adsorbents prepared from the modification of cellulose: a review. Bioresour Technol 99: 6709–6724.
- Tsezos M (2001) Bioadsorption of metals. The experience accumulated and the outlook for technology development. Hydrometallurgy 59: 241–243.
- Grayson M, Othumer K (1987) Encyclopedia of Chemical Technology, 43rd ed., John Wiley and Sons. p. 387.
- Taqvi SIH, Hasany SM, Bhangar MI (2007) Sorption profile of Cd (II) ions on to the beach sand from aqueous solutions. J Hazard Mater 141: 37-44.
- 7. Plunkett ER (1987) Handbook of Industrial Toxicology, Edward Arnold Publication Co. Inc., USA.
- Nadeem M, Mahmood A, Shahid SA, Shah SS, Khalid AM, et al. (2006) Sorption of lead form aqueous solution by chemically modified carbon adsorbents. J Hazard Mater 134: 604-613.
- 9. Manahan SE (2005) Environmental Chemistry, Ed-8th, CRC Press, p-171.
- Bhattacharyya KG, Gupta SS (2006) Pb(II) uptake by kaolinite and montmorillonite in aqueous medium: influence of activation of the clays. Colloids Surf A 277: 191–200.
- Kannamba B, Reddy KL, AppaRao BV (2010) Removal of Cu(II) from aqueous solutions using chemically modified chitosan. J Hazard Mater 175: 939-948.
- USEPA, Lead and Copper Monitoring and Reporting Guidance for Public Water Systems, EPA-816-R-02-009, Ground Water and Drinking Water Division, Water Programs, US Environmental Protection Agency, Washington, DC, 2002.
- Yu B, Zhang Y, Shukla A, Shukla SS, Dorris KL (2000) The removal of heavy metal from aqueous solutionsby sawdust adsorption removal of copper. J Hazard mater 80: 33-42.
- 14. Feng Q, Lin Q, Gong F, Sugita S, Shoya M (2004) Adsorption of lead and mercury by rice husk ash. J Colloid Interface Sci 278: 1-8

Page 8 of 8

- Anwar J, Shafique U, Salman M, Waheed-uz-Zaman, Anwar S, et al. (2009) Removal of Chromium (III) by using coal as adsorbent. J hazard Mater 171: 797-801.
- Bose P, Bose MA, Kumar S (2002) Critical evaluation of treatment strategies involving adsorption and chelation for wastewater containing copper, zinc and cyanide. Adv Environ Res 7: 179–195.
- Browski AD, Hubicki Z, Podkoscielny P, Robens E (2004) Selective removal of the heavy metal ions from waters and industrial wastewaters by ionexchange method.Chemosphere 56: 91–106.
- Ozcan A, Ozcan AS, Tunali S, Akar T, Kiran I (2005) Determination of the equilibrium, kinetic and thermodynamic parameters of adsorption of copper (II) ions onto seeds of capsicum annuum. J Hazard Mater 124: 200–208.
- Filipovic-Kovacevic Z, Sipos L, Briski F (2000) Bioadsorption of chromium, copper, nickel and zinc ions onto fungal pellets of *aspergillus niger* 405 from aqueous solutions. Food Technol Biotechnol 38: 211–216.
- Ngah WSW, Hanafiah MA (2008) Removal of heavy metal ions from wastewater by chemically modified plant wastes as adsorbents: A review. Bioresour Technol 99: 3935-3948.
- Anwar J, Shafique U, Waheed-uz-Zaman, Salman M, Dar A, et al. (2010) Removal of Pb(II) and Cd(II) from water by adsorption on peels of banana. Bioresour Technol 101: 1752-1755.
- Anwar J, Shafique U, Waheed-uz-Zaman, Salman M, Hussain Z, et al. (2010) Removal of chromium form using pea waste – a green approach. Green Chemistry Letters and Reviews 3: 239-243.
- Aydin H, Bulut Y, Yerlikaya C (2008) Removal of Copper (II) from Aqueous Solution by Adsorption onto Low-cost Adsorbents. J Environ Manage 87: 37-45.
- 24. Farooq U, Khan MA, Athar M (2007) Triticum aestivum: a novel bioadsorbent for Lead (II) ions. Agrochimica 51: 309-318.
- Anwar J, Shafique U, Waheed-uz-Zaman, Nisa Z, Munawar MA, et al. (2011) Removal of chromium on polyalthia longifolia leaves biomass. Int Phytoremediation 13: 410-420.
- Wang J (2002) Bioadsorption of Copper (II) by chemically modified biomass of Saccharomyces cerevisiae. Process Biochem 37: 847-850.

- Srivastava VC, Mall ID, Mishra IM (2008) Removal of cadmium (II) and zinc (II) metal ions from binary aqueous solution by rice husk ash. Colloids and Surfaces A: Physiochem Eng Aspects 312: 172-184.
- 28. Theivarasu C, Mylsamy S (2010) Equilibrium and kinetic adsorption studies of Rhodamine-B from aqueous solutions using cocoa (*Theobroma cacao*) shell as a new adsorbent. International Journal of Engineering Science and Technology 2: 6284-6292.
- Fan T, Liu Y, Feng B, Zeng G, Yang C, et al. (2008) Bioadsorption of cadmium (II), zinc (II) and lead (II) by *Penicillium simplicissimum*: Isotherms, Kinetics and Thermodynamics. J Hazard Mater 160:655-661.
- Dang VBH, Doan HD, Dang-Vu T, Lohi A (2009) Equilibrium and kinetics of bioadsorption of cadmium (II) and copper (II) ions by wheat straw. Bioresour Technol 100: 211-219.
- Webi WJ, Chakravort RK (1974) Pore and solid diffusion modules for fixed bed adsorbent. J Am Inst Chem Engg 22: 228-238.
- 32. Erhan D, Kobya M, Ehf S, Ozkan T (2004) Adsorption kinetics for the removal of chromium (VI) from aqueous solutions on the activated carbons prepared from agricultural wastes. J water Res 30: 533-541.
- 33. Aksu Z, Karabbayir G (2008) Comparison of biosorption properties of different kinds of fungi for the removal of Gryfalan Black RL metal-complex dye. Bioresour Technol 99: 7730-7741.
- 34. Horsfall MJ, Spiff AI (2005) Effects of Temperature on the sorption of Pb<sup>+2</sup> and Cd<sup>+2</sup> from Aqueous Solution by *Caladium bicolor* (Wild Cocoyam) Biomass, Electron. J Biotechnol 8: 162.
- Sawalha MF, Peraita-Videa JR, Romero-Gonzalez J, Gardea-Torresdey JL (2006) Bioadsorption of Cd(II), Cr(II), and Cr(VI) by Saltbush (*Atriplex canescens*) Biomass: Thermodynamic and Isotherm Studies. J Colloid Interface Sci 300: 100-104.
- Mohan D, Singh KP (2002) Single and multi-component adsorption of cadmium and zinc using activated carbon derived from bagasse – an agricultural waste. Water Research 36: 2304-2318.