Open Access

Alcohol-Based Hand Sanitizers: A Systematic Review on Effectiveness and Effects

Oluwatuyi Shegun Victor^{1*}, Agbele Tolulope Alaba², Ogunrinde ME¹, Ayo-Awe Tolulope Veronica², Ayoyinka Fayoke Bridget² and Ajilola Aanuoluwapo³

¹Department of Public Health, Ekiti State College of Health Science and Technology, Ijero Ekiti, Nigeria ²Department of Basic Medical Science, Ekiti State College of Health Science and Technology, Ijero Ekiti, Nigeria ³Department of Dental Health, Ekiti State College of Health Science and Technology, Ijero Ekiti, Nigeria

Abstract

Objective: The use and adverse effect of alcohol-based hand sanitizers as a preventive measure in combating the spread of COVID-19.

Materials and Methods: A literature search of the electronic databases including PubMed, Scopus, Research gate and Embase was conducted to retrieve articles investigating the protective effect of alcohol-based sanitizers against the spread of COVID-19 as well as its possible adverse effects. The search timeframe ranged from the inception of each database to August 2020.

Results: From an initial search of 456 articles, and after the removal of duplicates as well as applying the predetermined inclusion and exclusion criteria, 74 articles were finally included for this systematic review. Results showed promising protective effect of alcohol-based hand sanitizers against the spread of COVID-19 pandemic. Furthermore, no adverse effect was observed after the use of alcohol-based sanitizers though there are certain possible adverse effect identified which includes skin toxicity, risk of skin burn due flammability etc.

Conclusion: Alcohol based hand sanitizers are effective against lipophilic viruses which means they are effective against coronaviruses. To ensure efficacy of the product, the recommended ethanol concentrates should be strictly adhered to and regulated. Alcohol based hand sanitizers has few adverse effects ranging from skin toxicity when ethanol concentrates is relatively high and not regulated courtesy of proliferation of fake products in the market. They are known to be flammable in nature and can cause skin burn if the safety and precautionary instructions are not strictly adhered to. Hand hygiene and the use of alcohol based hand sanitizers are effective in preventing direct and indirect spread of COVID-19.

Keywords: Alcohol-based hand sanitizer • Pandemic • COVID-19 • Disinfectants • Disease prevention

Introduction

Many Countries including Nigeria focuses on regular hand washing practice and use of alcohol-based hand sanitizer as a means of preventing coronavirus spread [1]. This article focused on the use of alcohol based hand sanitizers and its effectiveness in the prevention of COVID-19 while also considering its adverse effects. COVID-19 (Coronavirus Disease-2019) pandemic is of great concern to public health. The use of alcohol based hand sanitizer is globally practiced in an effort to prevent rapid spread of the virus [2]. The total number of coronavirus cases in the world has risen to over twenty three million (23Million) [3]. Due to the contagious nature of the virus, the use of disinfectants such as alcohol based hand sanitizer becomes apparent. COVID-19 or n-COV 2019 is a contagious disease caused by the severe acute respiratory syndrome coronavirus 2 (SARS-CoV-2), which can persist and remain infectious on surfaces for up to 9-14 days [1-3]. Studies have shown that the spread is rapid in confine space and crowd with the presence of an infected host. The agent is dispersed in the air when an infected person

*Address for Correspondence: Oluwatuyi Shegun Victor, Department of Public Health, Ekiti State College of Health Science and Technology, Ijero Ekiti, Nigeria, Tel +2349037580007; E-mail: diademofglory6797@gmail.com

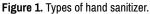
Copyright: © 2020 Victor OS, et al. This is an open-access article distributed under the terms of the Creative Commons Attribution License, which permits unrestricted use, distribution, and reproduction in any medium, provided the original author and source are credited.

Received 01 September, 2020; Accepted 04 November, 2020; Published 11 November, 2020

sneezes or coughs. The virus is enveloped in the droplets for hours and can survive on surfaces for 24-48 hours [4]. The need to break the route of transmission becomes more apparent through early detection, contact tracing, isolation, use of nose mask or face shield, regular hand-washing practice and use of alcohol based hand sanitizer has been made primus-inter-pares among other measures put in place to prevent COVID-19 spread. Nigeria Centre for Disease Control (NCDC) encourages Nigerian citizens through daily text on the tips of preventing the virus spread. The use of alcohol based hand sanitizer was tipped as effective hand disinfectants against the spread of the virus. Due to this development; the demand for alcohol based hand sanitizers skyrocketed in commercial stores. Health institutions such as Ekiti State college of Health sciences and Technology Ijero Nigeria produced mini sanitizers courtesy of the Community Health department; there are also different brands of hand sanitizer proliferated in the market. Some of these sanitizers despite the hike prices are ineffective as they are not alcohol based. The World Health Organization (WHO) recommends alcohol-based hand sanitizer (ABHS) in line with the proven advantages of their rapid action and a broad spectrum of microbicidal activity to ensure protection against bacteria and viruses. However, the effectiveness against non-enveloped viruses is still debatable and questionable (Figure 1) [5-.8].

Presently, according to World Health Organization, alcohol based hand sanitizers are the most effective formulations due to its capability to denaturalize proteins of microbes and making virus inactive [9,10]. Though alcohol based hand sanitizers are slightly flammable and could lead to skin toxicity when alcohol content is too high [11,12]. This systematic review will look into alcohol based hand sanitizers, their effectiveness and possible adverse effect.





Materials and Methods

Search strategy

The reporting of this systematic review was done in line with the statement of preferred reporting items for systematic reviews and meta-analyses (PRISMA) [13,14]. An electronic literature search was conducted in August 2020 using the following databases; PubMed, Scopus, and Embase for articles published in English language investigating the efficacy of alcoholbased hand sanitizers, without restriction on year of publication. The search keywords were as follows: "alcohol-based hand sanitizers" and "COVID-19". Manual screening of references of retrieved studies was conducted to also obtain relevant studies.

Inclusion criteria

The retrieved articles were included based on the following criteria:

- Studies that were conducted to determine the effectiveness of alcoholbased hand sanitizers which were published in English language;
- Studies that used alcohol-based hand sanitizers;
- Experimental and clinical studies with full texts.

Exclusion criteria

Studies were excluded based on the following criteria:

- Studies in which alcohol-based hand sanitizer was not used;
- · Studies in which alcohol was used in combination with other agents;
- Studies that made use of other forms of reagents;
- Studies that evaluated the effectiveness of alcohol-based hand sanitizers with other reagents; and
- · Conference abstracts, case reports, letters, review articles, editorials,
- Unpublished data, articles without full texts, and non-English articles.

Study selection

All articles retrieved from the electronic databases as well as manual searches were entered into endnote software (EndNote version X9, New York, NY, USA) for removal of duplicates. Thereafter, two authors (V.S.O. and A.T.A.) independently reviewed the titles and abstracts of the retrieved studies for eligibility. Studies were then selected based on the predetermined inclusion and exclusion criteria. For any disagreements concerning the inclusion of studies, all authors agreed on a consensus based on factual evidence.

Data extraction

The data from each eligible study were extracted and checked by the authors. The following information was carefully obtained from each included

study: first author name, subject, frequency of use as well as findings. Furthermore, these data were summarized and presented in a tabular form.

Results

The PRISMA flow diagram of our search results is shown in figure 1. Initial search gave a total of 456 articles, with the breakdown as follows: 430 articles were from the three electronic databases (PubMed, Scopus and Embase) and 26 articles obtained through a manual search. From these figures, 186 articles were retained after the removal of duplicates. Thereafter, following careful examination and screening of their titles and abstracts as well as the application of the inclusion and exclusion criteria, a further 98 records were excluded. The full texts of the remaining 88 records were assessed. We excluded 10 articles for non-English language publication, while 4 more articles were removed for not having full texts. Finally, a total of 74 studies were included in this systematic review. The included studies were published in between November 2019 to August 2020.

Study characteristics

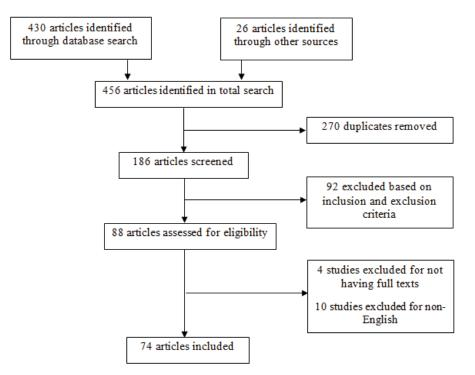
The summary of included studies and characteristics is presented in Figure 2. These articles were published between November 2019 and August 2020, employed an experimental design.

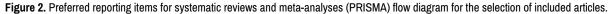
Discussion

Hand sanitizers

Hand sanitizers are hand based disinfectants and they are majorly classified into two namely: Alcohol- Based and Alcohol-Free hand sanitizers [15]. Alcohol based hand sanitizers has alcohol contents and they are effective against microbes of all kinds. Their mode of action can be to destroy, inhibit or inactivate micro-organisms [16,17]. They are exquisitely effective in the prevention of COVID-19 if its use is strictly adhered to (Figure 3).

Alcohol based hand sanitizers removes bacteria, virus, fungi etc. without the need for wet additions as it dries off instantly due to alcohol contents. Alcohol free sanitizers are the types that have no alcohol content and they include antiseptics soaps, gels, moistures etc. they have varied usage and mode of action [18,19]. They are most safe to use and apply. This review showed that the most widely used and affordable alcohol free sanitizers are antiseptic soaps and liquid soaps [20-22]. The National Agency for Drug Administration and Control (NAFDAC) has a detailed list of antiseptics that are approved for use against broad spectrum of microbes. This will serve as a guide for consumers to choose the right product as applicable to their mode of action and intended use. It is also noteworthy that there are certain antiseptics that are effective than some sanitizers [23]. Hospitals and health care workers





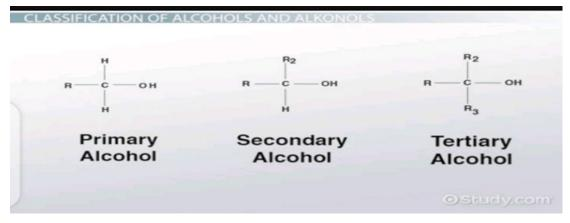


Figure 3. Classification of alcohols.

prefer the use of antiseptic and hand washing practice but the practice is often flawed [24]. The practice becomes easier when alcohol based hand sanitizers are used as it does not waste time.

Different constituents alcohol based hand sanitizers

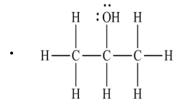
Ethanol: Ethanol is a chemical compound, a simple alcohol with the chemical formula C_2H_6O . Its formula can be also written as CH_3-CH_2-OH or C_2H_5OH , and is often abbreviated as EtOH. Ethanol is a volatile, flammable, colorless liquid with a slight characteristic odor.

- Formula: C₂H₅OH
- Boiling point: 78.37°C
- Molar mass: 46.07 g/mol
- Density: 789 kg/m³
- IUPAC ID: ethanol
- Melting point: -114.1°C

Ethanol is an important industrial chemical; it is used as a solvent, in the synthesis of other organic chemicals, and as an additive to automotive gasoline (forming a mixture known as a gasohol). Ethanol is also the intoxicating ingredient of many alcoholic beverages such as beer, wine, and distilled spirits.

Isopropanol: Isopropyl alcohol is a colorless, flammable chemical compound with a strong odor. As an isopropyl group linked to a hydroxyl group, it is the simplest example of a secondary alcohol, where the alcohol carbon atom is attached to two other carbon atoms. It is a structural isomer of 1-propanol and ethyl methyl ether.

- Formula: C₃H₈O
- IUPAC ID: isopropyl alcohol
- Boiling point: 82.5°C
- Density: 786 kg/m³
- Molar mass: 60.1 g/mol
- Melting point: -89°C



Isopropanol is used in soaps and lotions as an antiseptic. Isopropyl alcohol or 2-propanol is an isomer of 1-propanol. It is a colorless liquid having disinfectant properties. It is used in the manufacture of acetone and its derivatives and as a solvent. [26,27].

Propanol: Propanol is a primary alcohol with formula CH₃CH₂OH. This colorless liquid is also known as propan-1-ol, 1-propyl alcohol, n-propyl alcohol and n-propanol. It is an isomer of 2-propanol

- Formular: C₃H₈O
- Molar Mass: 60.0952 g/mol
- Boiling Point: 97°C
- IUPAC ID: Propan-1-ol
- Density: 803 kg/m³

• Melting Point: -126°C [28]

About 65% - 90% of alcohol concentrates in a given hand sanitizer is effective to destroy or act against microbes as the lipid membranes of microbes are altered [29]. Alcohols have broad-spectrum antimicrobial activity against bacteria, viruses, fungi etc. though they can be less effective when it comes to protozoa [30]

Effectiveness

Alcohol based hand sanitizers are available in market stores, pharmacy store and they can be kept on our desk, bags, vehicles and can also be available in different facilities we frequent. Alcohol based hand sanitizers are effective in destruction of viruses, bacteria and other pathogens. But it leaves questions such as; which hand sanitizer is the most effective? Is hand sanitizer better than Alcohol based hand sanitizer? Basically, there are two major products namely; Alcohol-based gels and Alcohol-free foaming hand sanitizers. They both have benefits and drawbacks. Alcohol based hand sanitizers are rubbed on the palm and they are thereafter absorbed by the skin. The skin made up of three layers namely; superficial epidermis, dermis and hypodermis. The skin no doubt has its own defence mechanism as it protects against invasion of microbial agents [31]. Studies have shown that long term usage antibiotics, hand sanitizers and hand washing disrupt distribution of skin flora [32]. The even distribution and micro-biota balance is important to reduce virulence [33]. Naturally there is skin regeneration which takes about twenty eight days starting from the mitotic division of basal epithelium to desquamation [34]. When the dead keratinocytes in the skin are removed, it takes away the microbes that colonized the skin surface. This continuous process significantly limits the invasion of bacteria while achieving a balanced growth among the microbial populations [35,36]. The Coronavirus has a unique genome sequence that is similar to Severe Acute Respiratory Syndrome as they share almost same morphology since they belong to the same genus Beta Coronavirus [37]. They are positive single stranded RNA viruses. The good news is that, these viruses can be removed, deactivated or rendered redundant by solvent (Lipid in nature) such as propanol, isopropanol and ethanol. Their growth can also be inhibited by certain disinfectants, chloroform and antiseptics [38,39]. Concentrates of about 60%-80%, is a potent agent effective against lipophilic viruses and hydrophilic viruses [40]. The recommended level of ethanol in hand sanitizers according to World Health Organization is 80%, for isopropanol 75% while Propanol is 70%. However, studies have shown that 60%-80% of ethanol is effective against viruses while the same cannot be said about propanol and isopropanol on the same scale respectively [41,42]. A study conducted with WHO showed a demonstration of the effectiveness of alcohol as a strong viricidal against emerging pathogens such as Ebola Virus, Zika Virus, SARS-CoV, and MERS-CoV [43]. Another study conducted in Germany found that the ethanol in the concentration of 42.6% was able to destroy SARS coronavirus and MERS coronavirus hence we can conclude that the effectiveness of alcohol based hand sanitizers varies based on concentration levels [44]. Detergents has the ability to wash off microbes while alcohol based hand sanitizers has the ability to destroy micro-organisms; any agents that is not killed in the process by the use of alcohol based hand sanitizers can be washed away using soap and water. They have similar properties though different molecules. The FDA recommends that hand sanitizers should contain 60%-95% alcohol for maximum protection against germs. Albeit, Alcohol based hand sanitizers are recommended by leading health organizations (National & International) such as NCDC, WHO and FDA, NAFDAC etc. Alcohol based hand sanitizers are by far the most widely used sanitizers in Hospitals and other health care facilities. Its effectiveness has been proven time and time again, withstanding the test of time.

Adverse effects

There is little adverse effect of alcohol based hand sanitizers and they are identified as follows;

- Temporal effect on Microbes
- Weak action against Some microbes (Non-lipophilic virus, bacterial spores and protozoa
- Flammability
- Skin Toxicity

Alcohol based hand sanitizers are known to be highly flammable due to alcohol concentrates and as such can be dangerous when carelessly used near fire source [45]. There were reported cases of skin burn sustained due to use of alcohol based hand sanitizers. The victims were said to have handled cooking immediately after applying Alcohol based hand sanitizer while the moist was still very much on the surface of the skin. It is advisable to stay away from fire source after application of Alcohol based hand sanitizers at least until the skin surface is dry. Alcohol based hand sanitizers are not effective against non-lipophilic virus, bacteria spores and protozoa hence those who do not have this knowledge would assume they are safe when dealing with virus that are non-lipophilic after using alcohol based hand sanitizers [46]. It should be noted that alcohol based hand sanitizers is effective against Coronaviruses as they are lipophilic viruses. There can also be case of skin toxicity due to high concentration of alcohol above the recommended limit [47]. Since there are various brands of alcohol based hand sanitizers proliferated in markets without regulation, there are risk of sale and use of products that could cause skin toxicity due to potent level of alcohol. It is advisable to select products with less irritating agents and moisturizing skin after hand hygiene and avoiding habits that may cause or aggravate skin irritation. Health workers can also use products that are effective, safe and compatible with all skin types [48]. To reduce or forestall the problems listed above alcohol based hand sanitizers containing humectants or emollients can be utilised [49]. There are researches and studies on the use of Benzethonium Chloride which broadens the effectiveness against viruses and at the same addresses the adverse effect on skin as it tackles concerns about flammability associated with alcohol based hand sanitizers [50]. However, it should be noted that standard hand washing practice is preferable and more effective if the hands are visibly dirty, greasy or contaminated as the hand surface coverage when alcohol based hand sanitizers are used stands at 20-30seconds hence the coverage is limited [51]. Alcohol based hand sanitizers contains ethanol and isopropanol and they are both effective in killing germs and viruses however high concentration of ethanol in alcohol based hand sanitizers is of major concern in Nigeria. The installation of alcohol based dispensers in hospitals and health centres has to resort to consulting with local fire-fighting services due to their level of flammability. More worrisome is the potential toxicity when ingested accidentally or incidentally. Since they can be easily opened, it should be kept out of the reach of children as its high level of consumption can lead to acute alcohol poisoning. Another possible side effect of prolonged use of alcohol based hand sanitizers is the dryness and cracking of skin (Palm). Alcohol has the ability to remove oil on skin surfaces and reduces its ability to retain moist hence the temporary loss of these moist and oils can lead to symptoms of dermatitis. Alcohol based hand sanitizers can also stain areas where sanitizer dispensers may leak or drip.

Alcohol based hand sanitizers are effective against lipophilic viruses which means they are effective against coronaviruses [52-54]. To ensure efficacy of the product, the recommended ethanol concentrates should be strictly adhered to and regulated [56-58]. Alcohol based hand sanitizers has few adverse effects ranging from skin toxicity when ethanol concentrates is relatively high and not regulated courtesy of proliferation of fake products in the market [59-62]. They are known to be flammable in nature and can cause skin burn if they safety and precautionary instructions are not strictly adhered to. Hand hygiene and the use of alcohol based hand sanitizers are effective in preventing direct and indirect spread of COVID-19 [63-65]. The number of n-COV virus is removed on contaminated hand surface. Hand hygiene should be routinely done by health care workers before and after handling of devices, health care instruments and medical appliances; before and after contact with patients; exposure to bodily fluids or secretions of patients; before and after any health care services [66-70]. While individuals should practice hand hygiene after getting home from a public transport; after return from the market; after contact with surfaces; after handling of appliances and instruments in the church, mosques, schools etc. Hand washing with preparations containing anti-microbial agents can mechanically remove the microbial agents [71-74].

Conclusion and Recommendations

The Nigeria Centre for Disease and Control recommended hand washing with soap and water as it reduces the amount of germs and chemicals on hand surfaces but in cases where water and soap is not available, alcohol based hand sanitizers with concentration of minimum of 60% and maximum of 80% ethanol is effective in preventing COVID-19.

- Recommendations were made to the public on the safe use of alcohol based hand sanitizers while the Government and Health institutions were encouraged to produce standard/low cost hand sanitizers in the fight against this pandemic.
- Appropriate hand washing habit using soap and water is also effective in situations where Alcohol based hand sanitizer is not affordable or accessible.
- Selection of standard Alcohol based hand sanitizers with recommended concentrate of ethanol..

Conflict of Interest

The authors have no conflicts of interest to declare.

References

- Abiodun, Dada, Fasoro Olatunji, Olusuyi Abimbola, and Adewumi Michael, et al. "A Review into the Clinical Characteristics of 2019-Ncov and its Potential Impact on African Economy".
- https://virusncov.com/ https://www.ecdc.europa.eu/en/geographical-distribution-2019-ncov-cases.
- Kampf, Günter, Daniel Todt, Stephanie Pfaender, and Eike Steinmann. "Persistence of coronaviruses on inanimate surfaces and their inactivation with biocidal agents." J Hosp Infect 104 (2020): 246-251.
- Chan, Jasper Fuk-Woo, Shuofeng Yuan, Kin-Hang Kok, and Kelvin Kai-Wang To, et al. "A familial cluster of pneumonia associated with the 2019 novel coronavirus indicating person-to-person transmission: a study of a family cluster." *The Lancet* 395 (2020): 514-523.
- Van Doremalen, Neeltje, Trenton Bushmaker, Dylan H. Morris, and Myndi G. Holbrook, et al. "Aerosol and surface stability of SARS-CoV-2 as compared with SARS-CoV-1." N Engl J Med 382 (2020): 1564-1567.
- Thomas, Y., P. Boquete-Suter, D. Koch, and Didier Pittet, et al. "Survival of influenza virus on human fingers." *Clin Microbiol Infect* 20 (2014): O58-O64.
- Seto, W. H., D. Tsang, R. W. H. Yung, and T. Y. Ching, et al. "Effectiveness of precautions against droplets and contact in prevention of nosocomial transmission of severe acute respiratory syndrome (SARS)." *The Lancet* 361 (2003): 1519-1520.
- Kampf, Günter, and Axel Kramer. "Epidemiologic background of hand hygiene and evaluation of the most important agents for scrubs and rubs." *Clin Microbiol Rev* 17 (2004): 863-893.
- Oluwatuyi, Victor SHEGUN, Racheal Adedoja Okunade, Mayowa Funmilayo Oluwatuyi, and Alaba Tolulope, et al. "Covid-19 In Ekiti State Nigeria: Why Should We Worry?".
- Hulkower, Rachel L., Lisa M. Casanova, William A. Rutala, David J. Weber, and Mark D. Sobsey. "Inactivation of surrogate coronaviruses on hard surfaces by health care germicides." Am J Infect Control 39 (2011): 401-407.
- Yu, Ignatius T., Zhan Hong Xie, Kelvin K. Tsoi, Yuk Lan Chiu, Siu Wai Lok, Xiao Ping Tang, David S. Hui et al. "Why did outbreaks of severe acute respiratory syndrome occur in some hospital wards but not in others?." *Clin Infect Dis* 44 (2007): 1017-1025.
- 12. https://www.cdc.gov/coronavirus/2019-ncov/prepare/prevention.html.

- Manocha, Sanjay, Keith R. Walley, and James A. Russell. "Severe acute respiratory distress syndrome (SARS): a critical care perspective." *Crit Care Med* 31 (2003): 2684-2692.
- 14. Fendler, Eleanor, and Patricia Groziak. "Efficacy of alcohol-based hand sanitizers against fungi and viruses." Infect Control Hosp Epidemiol 23 (2002): 61-62.
- Gerberding, J. L., Director David Fleming MW, D. E. Snider, S. B. Thacker, J. W. Ward, and S. M. Hewitt. Morbidity and Mortality Weekly Report Guideline for Hand Hygiene in Health-Care Settings; Recommendations of the Healthcare Infection Control Practices Advisory Committee and the HICPAC. SHEA/APIC/IDSA Hand Hygiene Task Force, 2002.
- Sattar, S. A. "Microbicides and the environmental control of nosocomial viral infections." J Hosp Infect 56 (2004): 64-69.
- Dixit, A., P. Pandey, R. Mahajan, and D. C. Dhasmana. "Alcohol based hand sanitizers: Assurance and apprehensions revisited." *Res J Pharm Biol Chem Sci* 5 (2014): 558-563.
- Kramer, A., A. S. Galabov, S. A. Sattar, and L. Döhner, et al. "Virucidal activity of a new hand disinfectant with reduced ethanol content: comparison with other alcoholbased formulations." J Hosp Infect 62 (2006): 98-106.
- Erasmus, Vicki, Thea J. Daha, Hans Brug, and Jan Hendrik Richardus, et al. "Systematic review of studies on compliance with hand hygiene guidelines in hospital care." Infect Control Hosp Epidemiol 31 (2010): 283.
- Moher, David, Alessandro Liberati, Jennifer Tetzlaff, and Douglas G. Altman. "Preferred reporting items for systematic reviews and meta-analyses: the PRISMA statement." Int J Surg 8 (2010): 336-341.
- Gold, N.A.; Avva, U. Alcohol Sanitizer; StatPearls Publishing: St. Petersburg, FL, USA, 2018.
- Van Asselt, A., and M. te Giffel. "Pathogen resistance and adaptation to disinfectants and sanitisers." In Understanding Pathogen Behaviour, pp. 484-506. Woodhead Publishing, 2005.
- Visscher, Marty, Jennifer Davis, and Randy Wickett. "Effect of topical treatments on irritant hand dermatitis in health care workers." Am J Infect Control 37 (2009): 842-e1.
- Pittet, Didier. "Compliance with hand disinfection and its impact on hospital-acquired infections." J Hosp Infect 48 (2001): S40-S46.
- Winnefeld, M., M. A. Richard, M. Drancourt, and J. J. Grob. "Skin tolerance and effectiveness of two hand decontamination procedures in everyday hospital use." *Brit J Dermatol* 143 (2000): 546-550.
- Greenaway, R. E., K. Ormandy, C. Fellows, and T. Hollowood. "Impact of hand sanitizer format (gel/foam/liquid) and dose amount on its sensory properties and acceptability for improving hand hygiene compliance." J Hosp Infect 100 (2018): 195-201.
- 27. https://www.fda.gov/media/109956/download.
- https://www.usp.org/sites/default/files/usp/document/about/public-policy/uspcovid19-handrub.pdf.
- Song, Xinyu, Lutz Vossebein, and Andrea Zille. "Efficacy of disinfectantimpregnated wipes used for surface disinfection in hospitals: a review." Antimicrob Resist Infect Control 8 (2019): 139.
- 30. Centers for Disease Control and Prevention. Hand Hygiene in Healthcare Settings; Centers for Disease Control and Prevention: Atlanta, GA, USA, 2019.
- Blaney, David D., Elizabeth R. Daly, Kathryn B. Kirkland, and Jon Eric Tongren, et al. "Use of alcohol-based hand sanitizers as a risk factor for norovirus outbreaks in long-term care facilities in northern New England: December 2006 to March 2007." *Am J Infect Control* 39 (2011): 296-301.
- Oughton, Matthew T., Vivian G. Loo, Nandini Dendukuri, and Susan Fenn, et al. "Hand hygiene with soap and water is superior to alcohol rub and antiseptic wipes for removal of Clostridium difficile." *Infect Control Hosp Epidemiol* 30 (2009): 939.
- Kampf, Günter, Sigunde Marschall, Sven Eggerstedt, and Christiane Ostermeyer. "Efficacy of ethanol-based hand foams using clinically relevant amounts: a crossover controlled study among healthy volunteers." BMC Infect Dis 10 (2010): 78.
- 34. Stebbins, Samuel, Derek AT Cummings, James H. Stark, and Chuck Vukotich, et al. "Reduction in the incidence of influenza A but not influenza B associated with use of hand sanitizer and cough hygiene in schools: a randomized controlled trial." *Pediatr Infect Dis J* 30 (2011): 921.

- Pinhas, Allan R. "A kinetic study using evaporation of different types of hand-rub sanitizers." J Chem Edu 87 (2010): 950-951.
- Coronado, Gloria D., Sarah E. Holte, Eric M. Vigoren, and William C. Griffith, et al. "Do workplace and home protective practices protect farm workers? Findings from the For Healthy Kids Study." J Occup Environ Med 54 (2012).
- Safety, WHO Patient, and World Health Organization. WHO guidelines on hand hygiene in health care. No. WHO/IER/PSP/2009/01. World Health Organization, 2009.
- Centers for Disease Control and Prevention. Chemical Disinfectants—Guideline for Disinfection and Sterilization in Healthcare Facilities; Centers for Disease Control and Prevention: Atlanta, GA, USA, 2016.
- World Health Organization. Guide To Local Production: Who-Recommended Handrub Formulations; World Health Organisation: Geneva, Switzerland, 2015.
- Ison, Susan, and Marilyn Beattie. "Book review: Disinfection, sterilization and preservation by Publisers: Lippioncott Willams and Wilkins, Philadelphia 2001, Editors: Seymour S. Block." *Healthcare Infect* 7 (2002): 74-74.
- Fehr, Anthony R., and Stanley Perlman. "Coronaviruses: an overview of their replication and pathogenesis." In Coronaviruses, pp. 1-23. Humana Press, New York, NY, 2015.
- https://www.cdc.gov/infectioncontrol/guidelines/disinfection/disinfectionmethods/ chemical.html.
- Teodorescu, Mirela, and Maria Bercea. "Poly (vinylpyrrolidone)-a versatile polymer for biomedical and beyond medical applications." *Polym-Plast Technol* 54 (2015): 923-943.
- Dexter, Franklin, Michelle C. Parra, Jeremiah R. Brown, and Randy W. Loftus. "Perioperative COVID-19 defense: an evidence-based approach for optimization of infection control and operating room management." *Anesth Analg* (2020).
- Jones, Rhonda D., Hanuman B. Jampani, Jerry L. Newman, and Andrew S. Lee. "Triclosan: a review of effectiveness and safety in health care settings." *Am J Infect Control* 28 (2000): 184-196.
- 46. Fahimipour, Ashkaan K., Sarah Ben Maamar, Alexander G. McFarland, and Ryan A. Blaustein, et al. Glawe, Jeff Kline et al. "Antimicrobial chemicals associate with microbial function and antibiotic resistance indoors." *Msystems* 3 (2018).
- Honari, G., and H. Maibach. "Skin structure and function. Applied Dermatotoxicology." (2014).
- Wickett, R. Randall, and Marty O. Visscher. "Structure and function of the epidermal barrier." Am J Infect Control 34 (2006): S98-S110.
- Feingold, Kenneth R. "Lamellar bodies: the key to cutaneous barrier function." J Investig Dermatol 132 (2012): 1951-1953.
- Clayton, Kalum, Andres F. Vallejo, James Davies, and Sofia Sirvent, et al. "Langerhans cells—programmed by the epidermis." Front Immunol 8 (2017): 1676.
- Abraham, Jacob, and Sherin Mathew. "Merkel Cells: A collective review of current concepts." Int J Appl Basic Med Res 9 (2019): 9.
- Chiller, Katarina, Bryan A. Selkin, and George J. Murakawa. "Skin microflora and bacterial infections of the skin." In J. Investig Dermatol Symp Proc 6 (2001): 170-174.
- Cogen, A. L., V. Nizet, and R. L. Gallo. "Skin microbiota: a source of disease or defence?." Brit J Dermatol 158 (2008): 442-455.
- Grice, Elizabeth A., and Julia A. Segre. "The skin microbiome." Nat Rev Microbiol 9 (2011): 244-253.
- Nash, Anthony A., Robert G. Dalziel, and J. Ross Fitzgerald. Mims' pathogenesis of infectious disease. Academic Press, 2015.
- 56. Wu, Fan, Su Zhao, Bin Yu, and Yan-Mei Chen, et al. "A new coronavirus associated with human respiratory disease in China." *Nature* 579 (2020): 265-269.
- Zhou, Peng, Xing-Lou Yang, Xian-Guang Wang, and Ben Hu, et al. "A pneumonia outbreak associated with a new coronavirus of probable bat origin." *Nature* 579 (2020): 270-273.
- Cascella, M, Rajnik M, Cuomo A, and Dulebohn SC, et al. Features, Evaluation and Treatment Coronavirus (COVID-19); StatPearls Publishing: St. Petersburg, FL, USA, (2020).
- 59. Goldsmith, Cynthia S., Kathleen M. Tatti, Thomas G. Ksiazek, and Pierre E. Rollin,

et al. "Ultrastructural characterization of SARS coronavirus." *Emerg Infect Dis* 10 (2004): 320.

- Siddharta, Anindya, Stephanie Pfaender, Nathalie Jane Vielle, and Ronald Dijkman, et al. "Virucidal activity of World Health Organization–recommended formulations against enveloped viruses, including zika, ebola, and emerging coronaviruses." J Infect Dis 215 (2017): 902-906.
- Kampf, Gü. "Efficacy of ethanol against viruses in hand disinfection." J Hosp Infect 98 (2018): 331-338.
- Rabenau, H. F., Günter Kampf, Jindrich Cinatl, and Hans Wilhelm Doerr. "Efficacy of various disinfectants against SARS coronavirus." J Hosp Infect 61 (2005): 107-111.
- Ale, Iris S., and Howard I. Maibach. "Irritant contact dermatitis." Rev Environ Health 29 (2014): 195-206.
- Misteli, Heidi, Walter P. Weber, Stefan Reck, and Rachel Rosenthal, et al. "Surgical glove perforation and the risk of surgical site infection." *Archiv Surg* 144 (2009): 553-558.
- Löffler, Harald, G. Kampf, D. Schmermund, and H. I. Maibach. "How irritant is alcohol?." Brit J Dermatol 157 (2007): 74-81.
- Graham, M., R. Nixon, L. J. Burrell, and C. Bolger, et al. Lindsay Grayson. "Low rates of cutaneous adverse reactions to alcohol-based hand hygiene solution during prolonged use in a large teaching hospital." *Antimicrob Agents Chemother* 49 (2005): 4404-4405.
- 67. Angelova-Fischer, Irena, Irena Dapic, Anne-Karin Hoek, and Ivone Jakasa, et al.

"Skin barrier integrity and natural moisturising factor levels after cumulative dermal exposure to alkaline agents in atopic dermatitis." *Acta Derm Venereol* 94 (2014): 640-644.

- Cimiotti, Jeannie P., Ellen S. Marmur, Mirjana Nesin, and Pamela Hamlin-Cook, et al. "Adverse reactions associated with an alcohol-based hand antiseptic among nurses in a neonatal intensive care unit." *Am J Infect Control* 31 (2003): 43-48.
- Guin, Jere D., and Johnna Goodman. "Contact urticaria from benzyl alcohol presenting as intolerance to saline soaks." Contact Dermatitis 45 (2001): 182-183.
- Bissett, Linda. "Skin care: an essential component of hand hygiene and infection control." *Brit J Nurs* 16 (2007): 976-981.
- Larson, Elaine L., Allison E. Aiello, Jed Bastyr, and Chris Lyle, et al. "Assessment of two hand hygiene regimens for intensive care unit personnel." *Crit Care Med* 29 (2001): 944-951.
- Boyce, John M., Susan Kelliher, and Nancy Vallande. "Skin irritation and dryness associated with two hand-hygiene regimens: soap-and-water hand washing versus hand antisepsis with an alcoholic hand gel." *Infect Control Hosp Epidemiol* 21 (2000): 442-448.
- Kantor, Robert, and Jonathan I. Silverberg. "Environmental risk factors and their role in the management of atopic dermatitis." *Exp Rev Clin Immunol* 13 (2017): 15-26.
- 74. https://www.moh.gov.my/moh/images/gallery/.

How to cite this article: Oluwatuyi, Shegun Victor, Agbele Tolulope Alaba, Ogunrinde ME, Ayo-Awe Tolulope Veronica, et al. "Alcohol-Based Hand Sanitizers: A Systematic Review on Effectiveness and Effects". *Int J Pub Health* Safety 5 (2020)